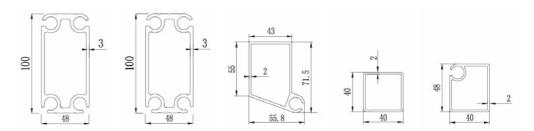




The Function Deluxe (FD) Series mirrors the traditional functionality of the FS and FS 2 with multiple key enhancements, including a sturdy 100mm X 48mm X 3mm framework, a roof tension system, and a new mounting for the sidewalls that improve weatherproofing.



Overview

Event Marquee Size

Span Width: 8m/ 9m/ 10m

Bay Distance: 3m

Minimum Tent Length: 3m

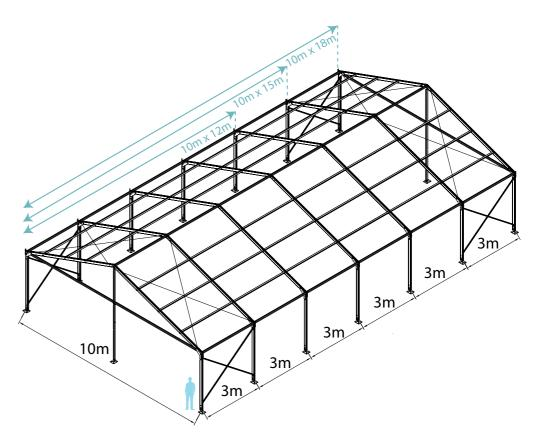
Maximum Tent Length: No Limit

Roof Pitch: 20°


Frame Specifications

Eave Height: 2.6m

Main Profile: 100 x 48 x 3mm Roof Fixing: Bar Tensioning Max Windspeed: 80km/hr



Specifications



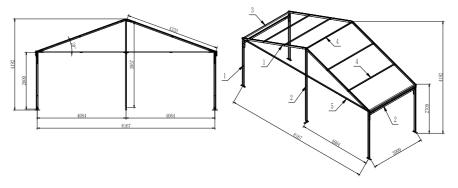
| Clear-Span Width | 8m | 9m | 10m |
|-------------------------------|---|-------|-------|
| Eave Height | 2.6m | | |
| Ridge Height | 4.19m | 4.34m | 4.53m |
| Roof Pitch | 20° | | |
| Bay Distance | 3m | | |
| Longest Component | 4.4m | 4.8m | 5.4m |
| Minimum Tent Length | 3m | | |
| Maxmimum Tent Length | No Limit | | |
| Roof Fixing | Bar Tensioning | | |
| Main Profile | 100 x 48 x 3mm (4-channel) | | |
| Max Allowed Windspeed | 80km/hr 0.3kn/m2 | | |
| Eave Connection | Hot-dip galvanized steel insert | | |
| Framework Material | Hard pressed extruded aluminium 6061/T6 (13HW) | | |
| Cover Material Wall Fabrics | 850gsm white or coloured PVC 950gsm clear PVC 650gsm White PVC | | |
| Printing | Full Roof Digital Printing | | |
| Certification | 6m 8m 9m 10m 12m Engineer Certification Fire Reterdant PVC | | |
| Manufacturer's Warranty | 10 Year Frame 5 Year White / Coloured PVC 2 Year Printed PVC /Clear PVC | | |



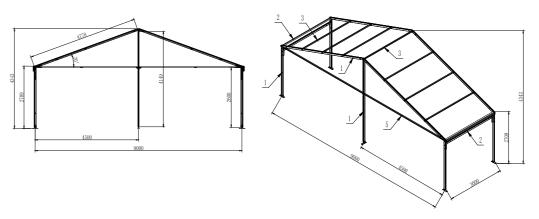


Technical Information

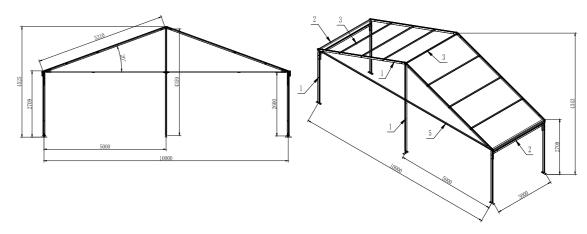
8m Span (3m Bay)



9m Span (3m Bay)



10m Span (3m Bay)



Roof Line Styles



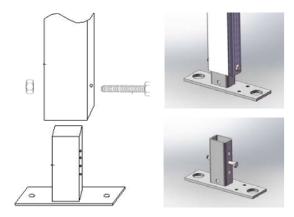




A Frame

TFS

Frame Foot Plate Style





Acrum

Fabric Colours

Cover Material 850gsm White or Coloured PVC | 950GSM Clear PVC

Wall Fabrics 650gsm White PVC | 850gsm Coloured PVC | 950gsm Clear PVC







White







Premium Colours

Completed projects using premium colours







Blue / clear

Black

Printing

Large format digital printing refers to method of printing from a digital based image directly to the PVC marquee material. Once the print has dried a hot lacquer is applied to the print surface to seal the print to avoid scratches.











Accessories

Transpostation Box

Transport boxes are custom to each order and are important to ensure the safety and protection of the Event Crest during transit and while in storage.





Flooring

The flooring system are solid, waterproof & incorporate anti-slip technology making them ideal for most events.

Colours:

Black and selection of woodgrain colours.



PVC Windows

Sidewalls are available with PVC clear windows in church, square, mesh and plain window varieties.



Solid Walls

Lightweight, integrated system shares the same structure as the glass panels & door units allowing these items to be easily interchanged



Glass Doors and Walls

The aluminium frame glass door system is available in both single and double-winged configurations.



Ceiling Interiors

Add internal drapes to your event marquee for a touch of elegance.



Awnings

These visually striking structural additions provide extra protection from the elements.



Portable Conditioning

The air conditioning compressor and fan unit have been built onto a steel frame that can be easily moved into position on a trolley.



Instructions

8m x 12m

FD Series 100

https://www.extreme-marquees.com.au/pdf/Crest/ Manuals/8x12m-FD-SERIES-100.pdf PDF

10m x 15m FD Series 100

https://www.extreme-marquees.com.au/pdf/Cre Manuals/10x15m-FD-SERIES-100.pdf



Set-up Video
https://vimeo.com/315817457

Engineer Certificates

PDF

8m | 9m | 10m FD Series 100

https://www.extreme-marquees.com.au/pd Crest/Certificates/FD-Series-100-6m-8m-9m PDF

Fire Reterdant PVC Cert.



https://www.extreme-marquees.com.au/pd Crest/Certificates/20-001180_eml~01.pdf

What you will need for installation

Drill / Impact Driver x2 Tape Measure
Socket Set & Shifter Stringline
Ladder x2 Level

Mallet Marking Pencil
Forklift / Crane / Scissor Lift * Stanley Knife

All crest from the Extreme Marquees range are temporary structures refer to engineer certification for more information about this product.

Ground Fixings

The frame must be fixed and secure prior to installing the roof and wall fabric.

Ensure you have the correct ground fixings for your application.

Grass: Steel Stakes

Fix each Base Plate with Steel Stakes. Ensure stakes are appropriately secured into the soft surface (Grass/Dirt).

Concrete: Dynabolt

Fix each Base Plate with Dynabolts.

Weight Plate: Ground Mounting (suitable for any surface) Each Base Plate will need to have at least 200kg. Refer to engineer certificate for more information. Concrete block not supplied by Extreme Marquees






Completed Projects

Click to vimeo channel



















P 1300 850 832 F 07 3355 7720 admin@extreme-marquees.com.au 3 Bailey Court, Brendale, QLD, Australia 4500 SHOP ONLINE www.extreme-marquees.com.au